Cover and Edging Profiles

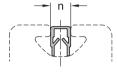
Plastic, for Aluminum Profiles (i-Modular System)

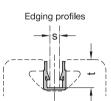




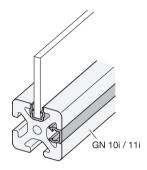


Cover profiles





Application example







Metric table

Ţ	3	4			Dimensions in	n: millimeters - inches
n	Length I in meters	Bundle Pieces	b ≈	h ≈	S Clamping range in mm	t
6 0.24	2	4	10 0.39	9 <i>0.35</i>	2 - 3.5	8 0.31
8 0.31	2	4	13 <i>0.51</i>	10.5 <i>0.41</i>	4 - 6	10.5 <i>0.41</i>

Specification

- Plastic (Polypropylen PP)
- KS - Black **●KN** - Natural
- Plastic Characteristics → page QVX
- RoHS

Information

2

Cover and edging profiles GN 70i are inserted into the slot of aluminum profiles.

When used as a cover profile, they are installed with the closed side facing out. This way, they protect the slot from dust and dirt, cover the cables and hoses in the slot and make for a visually appealing appearance.

When used as an edging profile, they are installed with the open side facing out. This allows for panel elements such as panes of glass or PMMA to be fixed directly into the groove.

Cover and edging profiles are supplied in bundles. The table shows the quantity included in each bundle.

see also...

- Aluminum Profiles GN 10i (Profile Type Light) → page QVX
- Aluminum Profiles GN 10i (Profile Type Heavy) → page QVX
- Aluminum Profiles GN 11i (with Partially Closed Slots) → page QVX

How to order		Slot width n
		Color
1 2 3 4 GN 70i-8-KS-2-4	3 L	Length I
	4 E	Bundle