

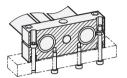
Mounting options of end pieces

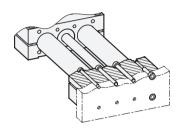
Horizontal

with screws for thread d₄ or bore d₅

Vertical

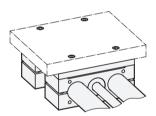
from outside, with screws for thread d₃ from inside, with screws for bore d₆ from inside, with screws for bore d_5 / d_7





Mounting options at the slider

Mounting with screws for thread d₈



Assembly of position indicator and handwheel

Usage of installation kit, position indicator and handwheel, see table → page 1974

